

## APD-ULJ300



**AKSA Power Generation** has been producing industrial generator sets with an innovative compact design and excellence in quality for over 30 years. AKSA has been providing reliable power through three main production plants and over 15 branch offices worldwide.

#### **General Characteristics**

Model Name APD-ULJ300

Engine Make John Deere

Engine Model 6090HFG86

Alternator Make Stamford

Control Panel Make & Model DSE 7320

Frequency & Speed 60Hz, 1800rpm

Enclosure Make & Model AKSA AUL 71/72



#### **Genset Rating**

Engine	Alternator	Voltage	Standby Power	Power Factor	Standby Current
	HCI434D (Wnd-311)	480 / 277V	300kW	0.8	451A
6090HFG86	HCI434D (Wnd-311)	240 / 120V	300kW	0.8	903A
	HCI434D (Wnd-311)	208 / 120V	300kW	0.8	1042A
	HCI434D (Wnd-17)	600 / 347V	300kW	0.8	361A

#### \*EPA – Certified for Emergency Stationary Applications

Stand-by Power (Maximum): Power available at variable load in the event of main power network failure. No over load is permitted. Prime Power: Power available at variable load in lieu of a main power network. Overload of 10% is permitted for 1 hour in every 12 hours of operation. The above ratings represent the engine performance capabilities to conditions specified in accordance with ISO 8528/5 & ISO3046.

Derating may be required for conditions outside of the test conditions.

#### **Codes & Standards**

The Generator set is designed and manufactured in a facility certified to **ISO9001** standards.

The Generator set is designed and manufactured in a facility certified to ISO14001:2015 standards.

**AKSA Power Generation** provides **single source responsibility** for the generator set & accessories.

The generator set, with its components, are **prototype tested** and **production tested** according to the UL test program.

The generator set meets **NFPA70**, **99**, **110**, **37** Level 1 when equipped with the necessary accessories and installed per NFPA standards.

















# APD-ULJ300



Engine Data		Electric System	
Manufacturer	John Deere	System Voltage	12V / 24V
Model	6090HFG86	Min Voltage at ECU during crank	6V for 12V system
Displacement & Cylinders	9 L / 6 Cylinders	will voltage at ECO during train	10V for 24V system
Engine Type	In-line, 4 Cycle	Battery Qty, Rating	2 x 120Ah
Engine Speed	1800rpm	Cooling System	
Engine Standby Power w/Fan	345 kW	Radiator Cooling System Type	Closed Circuit
Aspiration	Turbocharged & Air to Air Aftercooled	Radiator Ambient Temp	> 50 °C
Compression Ratio	16.0:1	Coolant Capacity, Engine Only	16.9 quart
Bore / Stroke	118.4 mm / 136 mm	Max Top Tank Temp	230 °F
Governor type	Electronic	Thermostat, Start – Fully Open	180–201 °F
Engine crankcase vent system	Open	Exhaust System	
Fan Power	13.8 kW	Exhaust Temperature	927 °F
BMEP, Standby Power	2556 kPa	Max Allowable Exhaust	7.5 kPa
Friction Power	24kW	Restriction	0040 627 4
Designed / Calibrated to Meet	EPA Tier 3	Exhaust Gas Flow	2246 ft <sup>3</sup> /min
Fuel System		Air Intake System	
ECU Description	L14 Controller	Engine Air Flow	936 ft <sup>3</sup> /min
Max Fuel Inlet Temp.	176 °F	Max Intake Air Restriction (Clean Element)	3.75 kPa
Total Fuel Flow	450 lb/hr	Air Filter Type	Dry Paper Element
<b>Fuel Consumption</b>		Lubrication System	
Standby Power (100%)	22.11 gal/h	Oil Pressure at Rated Speed	260 kPa
Standby Power (75%)	17.78 gal/h	In-Pan Oil Temperature	241 °F
Standby Power (50%)	13.07 gal/h	Max Oil Carryover in Blow-by	$0.002  \mathrm{lb/hr}$
Standby Power (25%)	6.92 gal/h	Max Crankcase Pressure	0.5 kPa







 _	
lternator	

Manufacturer	Stamford
Standards	BS EN 60034
Control System	PMG
A.V.R.	MX341
Voltage Regulation	± 1 %
Insulation System	Class H
Protection	IP23
Rated Power Factor	0.8
Stator Winding	Double Layer Concentric
Winding Pitch	Two Thirds
Winding Leads	12
Telephone Interference	THF < 2 %
Waveform Distortion	No Load < 1.5 %

### **Battery Charger & Electrical System Data**

2250 rev/min

Manufacturer	ComAp
Model	InteliCharger
Input Voltage	85V ~ 264V AC
Output Voltage / Current	27.2V Float / 2.5A pk

#### Jacket Water Heater Data

Maximum Over speed

Jacket Water Heater Data				
art				
5110-N00				
N				

#### **Controller Data**

Manufacturer	DSE
Model	7320 MK II

#### **Controller Features & Benefits**

Microprocessor controlled, UL & NFPA110 Compatible
License free PC Software (Non-proprietary Software)
IP65 rating offers increased resistance to water ingress
Modules can be integrated to building management systems
Real time clock provides accurate event log
Four line back-lit LCD text display
Five key menu navigation, two wire start/stop at Auto mode
Front panel editing with PIN protection
Support up to three remote display modules
Configurable timers and alarms
Multiple date and timer scheduler
Integral PLC editor
'Protections disabled' feature
Load switching (load shedding and dummy load outputs)
Fully configurable via DSE Configuration Suite PC Software

SCADA monitoring via DSE Configu	ıration Suite PC Software
Protection	Instruments
✓ Gen. Voltage – under / over	✓ Gen. Voltage (L-L/L-N)
✓ Gen. Freq. – under / over	✓ Gen. Frequency
✓ Engine Speed – under / over	✓ Engine speed
✓ Engine Oil Pressure – low	✓ Oil Pressure
✓ Engine Temp – low / high	✓ Water Temperature
✓ Battery Voltage – low / high	✓ Battery Voltage
✓ Weak Battery	✓ Run Time
✓ Fail to Start / Stop	✓ Phase Sequence
✓ Charge Alternator Fail	✓ Power monitoring (kWh/kVAh/kVArh)
✓ Over Current & Load (kW/kVAr)	✓ Power (kWh/kVAh/kVArh)
✓ Unbalanced Load	✓ Power Factor
✓ Independent Earth Fault	✓ Generator Current
✓ Reverse Power	✓ Generator Load (%)
✓ Loss of Speed Signal	✓ Earth Current





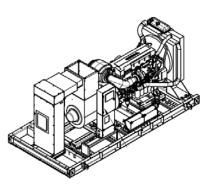
#### **Enclosure Features**

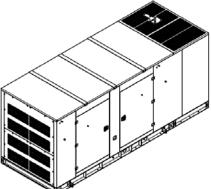
- ✓ Heavy Duty Steel / Aluminum Structure
- ✓ E-Stop on Enclosure
- ✓ Control Panel Eliminated from Engine Vibrations
- ✓ Standard Sound Attenuation Foam
- ✓ Plastic Covered Corrosion Resistant Locks & Hinges

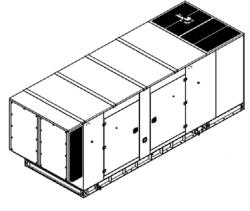
#### **Enclosure Features**

- ✓ Internally Mounted Exhaust System with Rain Cap
- ✓ Coolant Fill Cap
- ✓ Removable Base Frame Lifting Hooks
- ✓ Oil & Coolant Drain Ports
- ✓ Easy Access for Maintenance

Open Skid Gen		Level 1 Enclosure		Level 2 Enclosure	
Length	157.5 in	Length	205 in	Length	224.6 in
Width w/o lift hooks	74.8 in	Width w/o lift hooks	77 in	Width w/o lift hooks	77 in
Height	71 in	Height	89.9 in	Height	89.9 in
Dry Weight	7325 lb	Dry Weight	10750 lb	Dry Weight	11125 lb
		Sound Pressure @ 7 meters	77 dB(A)	Sound Pressure @ 7 meters	75 dB(A)







#### Fuel Tank - UL142 Listed Base Design

Size	24hr (600gal)	48hr (1200gal)	72hr (1780gal)
Dimensions (L/W/H) (in)	225 / 74.8 / 14.5	225 / 74.8 / 25.5	225 / 74.8 / 36
Weight (lb)	2800	3550	4200

## APD-ULJ300



#### Standard Features & Accessories

- ✓ UL2200 Certification
- ✓ Heavy Duty Steel Base Frame
- ✓ PMG w/MX341 AVR
- ✓ Engine Jacket Water Heater
- ✓ Battery and Battery Rack
- ✓ Battery Charger
- ✓ Anti Vibration Pads between Engine/Alternator & Base Frame
- ✓ Critical Grade Silencer Inside Enclosure
- ✓ Residential Grade Silencer Set for Open Skid Sets
- ✓ Exhaust outlet rain cap and radiator fill cap
- ✓ Sound Absorb Foam Material for Enclosure
- ✓ Emergency Stop Button
- ✓ Oil Drain Valve
- ✓ Coolant Drain Valve
- ✓ Jacket Water Heater Isolation Valves
- ✓ Flex Fuel Lines
- ✓ Air Filter Restriction Gauge
- ✓ Engine Manifold Cover
- ✓ Turbocharger Cover
- ✓ Protection Covers for Rotating Parts
- ✓ Exhaust Insulation Cover
- ✓ Enclosure DC Light
- ✓ Operations Manual
- ✓ 24 Months / 2000 hours Limited Standby Warranty

#### AKSA POWER GENERATION USA LLC

371 Exchange Street, West Monroe, Louisiana, 71292

Tel: 318.855.8377 Fax: 318.855.8381 E-mail: sales@aksausa.com



#### **Optional Accessories**

- ☐ Main Line CB (3 / 4 Poles 80% / 100% rated)
- Upsize Alternator
- □ Voltage Regulation ±0.5% w/MX321 AVR
- Anti-condensation Heater
- ☐ Sub Base Fuel Tank (UL142 / UL2085)
- ☐ Fuel Level Display & Alarm on Controller
- ☐ Low / High Fuel Alarms
- ☐ Fuel Water Separator Filter
- Auto Fuel Fill Control System
- ☐ Oil Temperature Display on Controller
- ☐ Manual Speed Adjust Rheostat
- ☐ Manual Voltage Adjust Rheostat
- ☐ Remote Annunciator Panel
- ☐ Remote Control & Monitoring Panel
- Advanced SMS Messaging
- ☐ Control Panel Heater
- Battery Disconnect Switch
- Battery Heater
- ☐ Battery Charger 10/20 Amp
- ☐ Shunt Trip / Aux Contacts
- ☐ Spring Anti-vibration Isolators
- ☐ Automatic Transfer Panel (ATS)
- ☐ 5 Years / 2000 hours Limited Comprehensive Warranty

DISTRIBUTED BY	DIS.	ΓR	ΙBΙ	JT	ED	B	1
----------------	------	----	-----	----	----	---	---